

19 April 2024

Global Economics & Market Strategy

Insurance Fixed Income Grew Above Trend in 2023

- We keep our Fund Management AUM growth target at 3% to 5% for 2024. February YTD domestic AUM grew at 3.4% compared to End-23, while allocation into domestic fixed income grew at an annualized rate of 4.81%, at the upper side of our 2024 target. Meanwhile Insurance assets grew at 6.2% in 2023, above the three year average growth of 4.9%, while insurance fixed income assets grew at 6.9%, above the 4.6% average growth. The healthy growth in investment asset growth has underpinned the strong demand for fixed income assets in 2023 together with the stable demand growth from pension funds and other investors. In addition, we do not foresee major catalysts that would alter this dynamic, as such, we see domestic corporate yields to remain well anchored at current levels in the near-to-medium term.
- ◆ US Treasuries (UST): UST yields jumped on Thursday as three hawkish Fedspeak tempered rate cut expectations. Fed Bank of New York President John Williams said that hike are possible is warranted, although that it is not his baseline expectation. Meanwhile, Atlanta Fed president Raphael Bostic noted he doesn't think it will be appropriate to ease until toward the end of 2024. Lastly, Minneapolis Fed chief Neel Kashkari noted that the Fed could potentially hold rates steady all year. The 2YR/10YR/30YR UST yields moved by +5.4bps/+4.6bps/+4.731bps, respectively.
- Malaysia Bond: Malaysian Corporate Bonds volume traded was MYR545mn, compared to the previous day of MYR676mn. The top traded bond was PONSB 4.96% 12/28 with MYR60mn traded. Government Bond Index decreased by 0.02% with a traded volume of MYR3,845mn, higher compared to MYR3,585mn previously. The top traded bond was MGS 3.885% 8/29 with MYR614mn traded.
- ♦ Key Events Friday: Malaysia 1Q24 Advanced GDP and trade data

Global Economics & Market Strategy

Chris Tan Chee Hong

+603 92808864

tan.chee.hong@rhbgroup.com

RHB FIC Strategy

+603 92802172

rhbficstrategy@rhbgroup.com

Fixed Income Return Snapshot

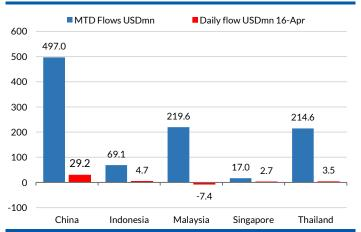
	1D ∆ (%)	7D ∆ (%)	1M ∆ (%)
MGS 10YR	0.18	-0.56	-0.59
MYR Govt Bond	-0.02	-0.36	-0.18
US Treasuries	-0.27	-0.28	-1.48
Global Bond	-0.05	-0.52	-1.95
AxJ IG Bond	-0.10	-0.19	-0.80

10-Year Yields (%)

	18-Apr	1D bps ∆	7D bps /
China	2.254	-0.7	-3.9
Indonesia	6.934	-0.9	28.0
Japan	0.864	-1.4	-0.1
Malaysia	3.960	-2.6	6.9
Singapore	3.372	-4.0	-1.6
Thailand	2.734	-5.7	1.0
US	4.634	4.6	4.5
MYR AAA	4.113	0.0	3.7
MYR AA	4.313	0.0	3.2
MYR A	5.822	0.0	3.8

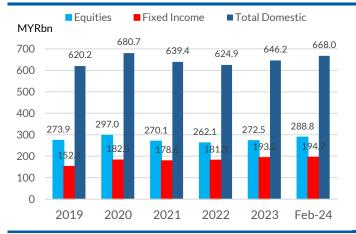
Source: Bloomberg, RHB Economics & Market Strategy.

Figure 1: MTD/Daily Fund Flows to Regional Bonds (USDmn)



Source: EPFR, RHB Economics & Market Strategy.
The data tracks a universe of local and foreign fund managers.

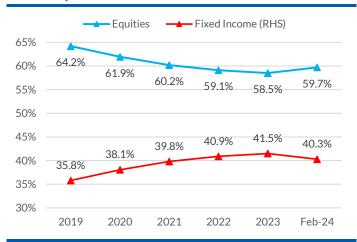
Figure 2: Total Fund Management AUM grew at a high rate of 7% YoY



Source: Securities Commission, RHB Economics & Market Strategy.

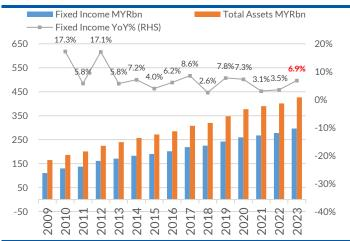


Figure 3: Asset allocation for equities rose strongly in Jan-Feb 2024 period



Source: Securities Commission, RHB Economics & Market Strategy.

Figure 4: Insurance fixed income assets grew at 6.9% in 2023



Source: BNM, RHB Economics & Market Strategy.

Corporate Bond Idea

MYR Bond: (18/4/24) We are Outperform Malaysia Airports Holdings Bhd (MAHB, AAA) Perpetual 5.75% 12/24 as the YTM of 4.48% is attractive for a 8 months tenure, a good yield booster money market funds. Meanwhile the senior sukuk are Market perform as we deem yields are at fair value. MAHB is the operator of 39 airports in Malaysia, its shares are closely held by institutions, pension funds and GLCs.

Malaysian Aviation Commission expects passenger traffic to recover to pre-pandemic levels as they project 93.9-107.1m passengers in 2024. So far, February YTD traffic grew significantly by 21.4% to 15.3m from 12.6m a year ago. Consensus expects revenue to grow further by 26% to MYR6.2bn by FY25, while adjusted net income to grow by 137% to MYR920mn. For FY23, revenue improved by 57% YoY to MYR4.9bn from MYR3.1bn in FY22, contributed by growth across all segments particularly aeronautical and non-aeronautical, while net income grew 274% to MYR486mn from MYR130mn. As a result, FY23 credit quality showed YoY improvements across all metrics with the net D/E ratio falling from 0.41 to 0.30, and CFO/Interest expense strengthening from 4.0 to 7.4.

◆ USD Bond: (17/4/24) We are keeping our Outperform call on Resorts World Las Vegas LLC (RWLV, BB+, S&P) given the still-attractive c. 74bps spread against the BB+ benchmark. Meanwhile, we downgrade Genting New York (GENNY, BB+, S&P) to Market perform, as we think valuations are fair post rally. Since our Overweight call on RWLV and GENNY in Aug-2023 (Read here), both names benefitted from the spread tightening due to the US HY rally as well as idiosyncratic factors. RWLV generated total returns of between 12.6% to 14.5%, while GENNY recorded returns of between 8.5% to 9.1%, both significantly outperformed the Bloomberg USD HY index return of 6.61%.

We keep the outperform call on RWLV despite the halving of the spread against BB+ curve from c.140bps to c.74bps, in addition, the healthy pickup should be able to cushion any near-term rise in UST yields. In FY23, Genting Bhd's US and Bahamas operation (which includes RWLV) reported jump in revenue and earnings, recording a higher 16% YoY revenue to MYR5.97bn and higher 46% YoY in adjusted EBITDA to MYR1.4bn. Meanwhile we downgrade GENNY's to Marketperform as spreads are now at fair levels post the recent rally, in addition, uncertainty could surround credit profile of the company as there could be potential for new major CAPEX as the GENNY is among the few favoured for a new casino license in New York, although financial support from the parent company is expected. In FY23, Genting Malaysia Bhd's US and Bahamas operation (which includes GENNY), reported improved revenue and earnings, reporting a higher 13% YoY revenue to MYR1.88bn and higher 15% YoY in adjusted EBITDA to MYR550mn. We think Fitch's negative rating watch on GENNY is immaterial as their rationale is due to potential change in implied financial support from its parent entity.

• The complete list of our bond coverage can be found here.



MGS/GII Idea

- Our expectations of an unchanged OPR of 3.00% in 2024 means the 10YR MGS should trade at around 3.70% to 3.85% this year.
- Read our 2024 Outlook here: <u>Light at The End of the Tunnel A Better 2024 GDP Backdrop</u>.

MYR Yields vs RHB Year-end Forecast

	Last Yield	For	ecast		Y	ield Changes (br	os)	
	%	2024F	Pickup	1D	1W	1M	3M	YTD
MGS 3YR	3.597	3.30	30	-0.2	8.2	13.2	15.7	12.7
MGS 5YR	3.751	3.50	25	-1.8	5.2	16.7	16.7	18.0
MGS 7YR	3.881	3.60	28	-1.0	6.0	11.1	11.5	15.9
MGS 10YR	3.960	3.80	16	-2.6	6.9	8.2	12.3	22.9
MGS 15YR	4.067	3.90	17	0.2	8.0	7.7	6.4	7.6
MGS 20YR	4.171	4.05	12	0.3	7.6	9.6	5.7	6.9
MGS 30YR	4.236	4.13	11	-0.1	4.2	4.9	-0.9	-1.1
AAA 3YR	3.812	3.90	-9	0.0	2.3	1.1	-2.5	-3.9
AAA 10YR	4.113	4.40	-29	0.0	3.7	4.7	-3.2	-6.8
AAA 15YR	4.219	4.55	-33	0.0	3.6	4.0	-7.2	-11.6
AA 3YR	3.985	4.10	-12	0.0	3.4	-1.1	-5.2	-5.5
AA 10YR	4.313	4.60	-29	0.0	3.2	4.2	-5.0	-10.0
AA 15YR	4.480	4.75	-27	0.0	4.6	0.8	-10.0	-13.3
A 3YR	5.042	5.05	-1	0.0	5.1	-0.7	-16.1	-19.6
A 10YR	5.822	6.26	-44	0.0	3.8	-0.8	-13.0	-23.8
A 15YR	6.214	6.78	-57	0.0	3.4	-5.7	-21.2	-28.9

Source: BNM, Bloomberg, RHB Economics & Market Strategy

Daily Top 10 Trade (Previous Trading Day)

Government Bonds

Name	Traded Amount (MYR 'm)	Last Traded Yield	Previous Traded Yield	Δ Bps
MGS 2/2019 3.885% 15.08.2029	614	3.759	3.777	-2
MGS 3/2019 3.478% 14.06.2024	561	3.257	3.261	0
GII MURABAHAH 1/2017 4.258% 26.07.2027	408	3.617	3.57	5
MGS 3/2010 4.498% 15.04.2030	306	3.852	3.86	-1
MGS 3/2018 4.642% 07.11.2033	194	3.956	3.979	-2
MGS 2/2020 2.632% 15.04.2031	152	3.874	3.875	0
MGS 1/2015 3.955% 15.09.2025	151	3.399	3.446	-5
MGS 3/2007 3.502% 31.05.2027	150	3.601	3.607	-1
MGS 3/2017 4.762% 07.04.2037	149	4.071	4.043	3
GII MURABAHAH 1/2023 3.599% 31.07.2028	140	3.697	3.7	0

Quasi-Government Bonds

Name	Traded Amount (MYR 'm)	Last Traded Yield	Previous Traded Yield	Δ Bps
CAGAMAS ICP-CPN 3.560% 91D 22.07.2024	70	3.560	-	-
CAGAMAS IMTN 3.740% 24.07.2024	60	3.499	3.545	-5
DANGA IMTN 5.020% 21.09.2033 - Tranche 9	50	4.099	4.128	-3
DANAINFRA IMTN 4.090% 16.03.2040	30	4.121	-	-
PASB IMTN 4.140% 07.02.2034 - Issue No. 48	30	4.099	4.013	9
PTPTN IMTN 4.170% 10.03.2036	20	4.058	3.999	6
DANAINFRA IMTN 4.160% 18.03.2044	15	4.205	4.131	7
DANAINFRA IMTN 4.380% 08.02.2033 - Tranche No 8	10	3.969	3.988	-2
PLUS BERHAD IMTN 4.960% 12.01.2029 -Sukuk PLUS T7	10	3.914	3.852	6
-	-	-	-	-

Corporate Bonds

Name	Traded Amount (MYR 'm)	Last Traded Yield	Previous Traded Yield	Δ Bps
PONSB IMTN 4.960% 28.12.2028 - Series 1 Tranche 2	70	4.103	4.146	-4
ALR IMTN TRANCHE 1 11.10.2024	40	3.568	3.582	-1
DIALOG PERPETUAL SUKUK WAKALAH TRANCHE NO. 1	30	4.548	4.566	-2
EMSB IMTN 4.540% 09.09.2032	30	4.068	3.986	8
NOTABLE CLASS A ABSMTN 1827D 12.7.2024	20	4.786	-	-
UEMS IMTN 4.250% 19.09.2025 - Issue No. 15	20	3.993	4.069	-8
UEMS IMTN 4.670% 14.02.2031	20	4.209	4.570	-36
3SP IMTN Tranche 5 4.640% 06.04.2026	10	4.067	-	-
CTX IMTN 5.05% 29.08.2024 - Series 10	10	3.528	3.547	-2
FARM FRESH IMTN 3.720% 28.05.2026-S1/Tranche 1	10	4.002	4.447	-45



Source: BPAM, RHB Economic & Market Strategy

19 April 2024

RHB Credit Strategy Rating Definitions

Recommendation	Time Horizon	Definition
Outperform	6 to 12 months	A
Market perform	6 to 12 months	A corporate bond's expected relative performance versus a defined reference (i.e. AA3 peers or a corporate bond index)
Underperform	6 to 12 months	reference (i.e. AAS peers of a corporate bond index)
Speculative	Indefinitely	The bond's repayment ability is highly uncertain
Not Rated (NR)	Indefinitely	Not under coverage

Disclaimer Economics and Market Strategy

This report is prepared for information purposes only by the Economics and Market Strategy division within RHB Bank Berhad and/or its subsidiaries, related companies and affiliates, as applicable ("RHB").

All research is based on material compiled from data considered to be reliable at the time of writing, but RHB does not make any representation or warranty, express or implied, as to its accuracy, completeness or correctness.

Neither this report, nor any opinion expressed herein, should be construed as an offer to sell or a solicitation of an offer to acquire any securities or financial instruments mentioned herein. RHB (including its officers, directors, associates, connected parties, and/or employees) accepts no liability whatsoever for any direct or consequential loss arising from the use of this report or its contents. This report may not be reproduced, distributed or published by any recipient for any purpose without prior consent of RHB and RHB (including its officers, directors, associates, connected parties, and/or employees) accepts no liability whatsoever for the actions of third parties in this respect.

Recipients are reminded that the financial circumstances surrounding any company or any market covered in the reports may change since the time of their publication. The contents of this report are also subject to change without any notification.

This report does not purport to be comprehensive or to contain all the information that a prospective investor may need in order to make an investment decision. The recipient of this report is making its own independent assessment and decisions regarding any securities or financial instruments referenced herein. Any investment discussed or recommended in this report may be unsuitable for an investor depending on the investor's specific investment objectives and financial position. The material in this report is general information intended for recipients who understand the risks of investing in financial instruments. This report does not take into account whether an investment or course of action and any associated risks are suitable for the recipient. Any recommendations contained in this report must therefore not be relied upon as investment advice based on the recipient's personal circumstances. Investors should make their own independent evaluation of the information contained herein, consider their own investment objective, financial situation and particular needs and seek their own financial, business, legal, tax and other advice regarding the appropriateness of investing in any securities or the investment strategies discussed or recommended in this report.

RHB (including its respective directors, associates, connected parties and/or employees) may own or have positions in securities or financial instruments of the company(ies) covered in this research report or any securities or financial instruments related thereto, and may from time to time add to, or dispose off, or may be materially interested in any such securities or financial instruments. Further, RHB does and seeks to do business with the company(ies) covered in this research report and may from time to time act as market maker or have assumed an underwriting commitment in securities or financial instruments of such company(ies), may sell them or buy them from customers on a principal basis and may also perform or seek to perform significant banking, advisory or underwriting services for or relating to such company(ies), as well as solicit such banking, advisory or other services from any entity mentioned in this research report.

RHB (including its respective directors, associates, connected parties and/or employees) do not accept any liability, be it directly, indirectly or consequential losses, loss of profits or damages that may arise from any reliance based on this report or further communication given in relation to this report, including where such losses, loss of profits or damages are alleged to have arisen due to the contents of such report or communication being perceived as defamatory in nature.



KUALA LUMPUR

RHB Investment Bank Bhd Level 3A, Tower One, RHB Centre Jalan Tun Razak Kuala Lumpur 50400 Malaysia

Tel:+603 9280 8888 Fax:+603 9200 2216

SINGAPORE

RHB Bank Berhad (Singapore branch) 90 Cecil Street #04-00 RHB Bank Building Singapore 069531

JAKARTA

PT RHB Sekuritas Indonesia

Revenue Tower, 11th Floor, District 8 - SCBD Jl. Jendral Sudirman Kav 52-53 Jakarta 12190

Indonesia

Tel: +6221 509 39 888 Fax: +6221 509 39 777

BANGKOK

RHB Securities (Thailand) PCL 10th Floor, Sathorn Square Office Tower 98, North Sathorn Road, Silom Bangrak, Bangkok 10500 Thailand

Tel: +66 2088 9999 Fax:+66 2088 9799

